

Quality Equipment...

An Investment for Life!

Equipment Catalogue

April 2018

www.shor-line.co.uk quality@shor-line.co.uk





Quality Equipment...

An Investment for Life!

Welcome to the new Shor-Line Product Catalogue, April 2018.

For over 90 years, Shor-Line has maintained a robust tradition of service in its business philosophy.

As innovators to the animal health industry, Shor-Line is constantly refining and adding to an extensive array of products to help you, the animal professional in your vital role in providing the best possible care for your patients.

So, please enjoy our new catalogue of products and we look forward to working with you.

Your sincerely,

The **SHOR-LINE** team.

YesWeCanSee®

...monitoring care 24/7

Monitor your inpatients from anywhere in the world



YesWeCanSee® is an enhanced webcam monitoring system providing remote, 4-way interaction with inpatients wherever there is internet access.

- View move remote control camera to ideal examination position using pre-set values (ideal when internet connection is poor
- ◆ Talk/Hear speak or listen with inbuilt microphone, enhancing observation options
- Illuminate boost light for improved vision or switch to infra-red for night-time monitoring to minimise animal disturbance (can be controlled manually via the App)
- Record take photographs or video for your patient records

Additionally, should you wish to, you can offer time-controlled access to your clients to see their pet whilst an inpatient, by giving access to YesWeCanSee® from their personal internet connection.







Features MOVE - Choose the best shot and move the camera to the desired position VIEW - View the inside of the kennel			
nitori	\(\frac{1}{4} \)	MOVE - Choose the best shot and move the camera to the desired position	
Mor		VIEW - View the inside of the kennel	
	₽ ◆	LISTEN - Listen to the animal to check its health status and speak to stimulate the patient	
	Ŷ	ILLUMINATE - Illuminate the area to stimulate the patient or to offer extra lighting	
	O	PICTURE - Take a picture and save it to view later	
		VIDEO - Record a video and save it to view later	
	IR	MANUAL INFRARED - Turn the Infrared vision on or off to get the best view in difficult lighting environments.	

Accessories

POLE MOUNT BRACKET - The Pole Mount Bracket can be easily installed on any pole such as a Mobile I.V. Drip Stand. Giving YesWeCanSee® the flexibility and versatility to be used in multiple locations in the practice.





WALL MOUNT BRACKET - The Wall Mount Bracket allows for easily installation on any wall or flat surface.

CAT CONDO MOUNT BRACKET - The Cat Condo Bracket allows YesWeCanSee® to be easily mounted onto Shor-Line Cat Condos with Acrylic Doors.



YesWeCanSee™

Product Code	Description
EUR.1111.00	YesWeCanSee® Web Cam
EUR.1111.01	Pole Mount Bracket
EUR.1111.02	Wall Mount Bracket
EUR.1111.03	Cat Condo Mount Bracket



Picture courtesy of Willows Veterinary Centre and Referral Service, UK.

Custom Design

We at Shor-Line have been designing and manufacturing kennels for over 50 years.

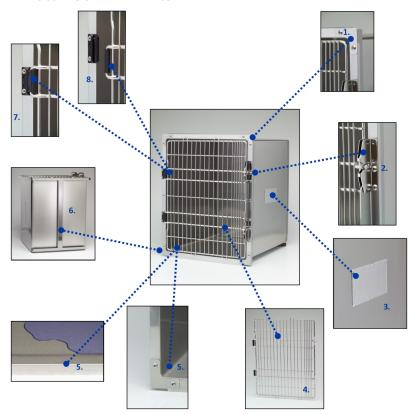
In this time, we have continuously striven to improve our design and materials to suit the needs of the veterinarian and the patient.

Detailed attention should not only be paid to the quality, design and reputation of the kennel you install...equal attention should be paid to the design of your kennel ward, the design of your kennel assembly and its installation.

To ensure that you achieve the best outcome, contact us at the planning stage of your project, be it a branch surgery, a referral centre or a University Veterinary Hospital.

Our experience can help you achieve something you will be proud of.

Stainless Steel Kennel Features and Benefits



1. Hardware

All Trim Plates and Trim Strips are made from stainless steel with rounded corners. No sharp edges or points.

2. Patented Latch

The latch is designed to be durable, secure and quiet. Acetal bushings provide smooth operation and sound dampening qualities. The concave latch bar design enables the kennel door to be opened with the forearm when handling sedated or awkward animals.

3. Sound Deadening Pads

New sound and vibration absorbing technology which comes standard on our kennels.

4. Kennel Door

The one piece frame and wrap around hinge/latch bars are formed from 9.5mm

diameter solid stainless steel rods. All additional horizontal rods are 6mm in diameter and all vertical rods are 4.8mm in diameter. Every intersection of horizontal and vertical rods are welded, providing incredible strength.

5. Fully Rounded Corners and Fluid Retaining Lip

No 90° corners to trap germs and debris. A smooth rounded cove in the back and all internal sides of the kennel. A slightly raised, fluid retaining lip prevents spillage out of the front of the kennel.

6. Stainless Steel Frame

All frame members are made from heavy duty stainless steel to provide you many years of solid structural support from your kennel assemblies.

7-8. Hinge Design

Our new hinge has been designed and developed for strength and utility. The hinge is constructed of 14 gauge stainless steel that is encapsulated by an injection moulded, fibreglass reinforced thermoplastic polymer.

The snap together bushing on the door frame is also moulded from thermoplastic polymer with permanent, self lubricating properties resulting in a silky smooth and silent swing.

The new hinge design also allows for the quick and easy removal of the door for cleaning and reattachment without tools.

Our doors, latches and hinges are completely reversible which allows you to change your kennel from a right latch to a left hand latch, or vice versa at any time.

KENNELS



What's in a Kennel?

Materials

Our kennels are constructed from the highest grades of austenitic stainless steel material. Even the square tube frame, kennel shell, trim hardware, screws and platforms are made of heavy gauge stainless steel.

Fabrication

Shor-Line Kennels are fabricated from our exclusive 2-piece unitised construction process, minimizing the number of welded seams. Less welds mean stronger and longer lasting kennels.

Modular Assemblies

Our kennels are completely modular. This means each kennel is manufactured as an individual unit, engineered for fit and function to combine with others into one structural product. When you put them together, they look custom built, specially for your housing area. Installation is quick and easy. Our kennels are configured in 152.4mm increments (457.2mm, 609.6mm, 762mm, 914.4mm, etc.). When planning space requirements, allow an additional 3mm in width for every two kennels that are side-by-side.

A Polished Look

All stainless steel hardware (trim strips, trim plates and screws) tie each assembly together for a finished look. The kennels themselves have a front flange which overlaps the lower kennel or base platform, covering all horizontal joints.

Standing Tall

A platform to support the kennel assembly may be ordered from Shor-Line with your kennel purchase.

Standard Industry Kennel Sizes

Kennels are 717.7mm deep not including latch.


Product Code Description

902.1818.70 Width 457.2 mm x Height 457.2 mm 902.1824.70 Width 457.2 mm x Height 609.6 mm 902.2418.70 Width 609.6 mm x Height 457.2 mm 902.2424.70 Width 609.6 mm x Height 609.6 mm 902.2430.70 Width 609.6 mm x Height 762.0 mm 902.3024.70 Width 762.0 mm x Height 609.6 mm 902.3030.70 Width 762.0 mm x Height 762.0 mm 902.3036.70 Width 762.0 mm x Height 914.4 mm 902.3624.70 Width 914.4 mm x Height 609.6 mm 902.3630.70 Width 914.4 mm x Height 762.0 mm 902.3636.70 Width 914.4 mm x Height 914.4 mm 902.4230.70 Width 1066.0 mm x Height 762.0 mm 902.4236.70 Width 1066.0 mm x Height 914.4 mm 902.4830.70 Width 1219.2 mm x Height 762.0 mm 902.4836.70 Width 1219.2 mm x Height 914.4 mm 902.4830.73 Width 1219.2 mm x Height 762.0 mm Double Door 902.4836.73 Width 1219.2 mm x Height 914.4 mm Double Door 902.6036.73 Width 1524.0 mm x Height 914.4 mm Double Door 902.7236.73 Width 1828.8 mm x Height 914.4 mm Double Door

All above Kennels also available as 609.6mm depth

KENNEL RUN GATES

Stainless Steel Kennel Run Gates Features and Benefits



1. Frames

All frames are constructed of 31.75mm square stainless steel tubing. All corners are mitered and hand welded.

2. Patented Latch

Our latch is designed to be durable, secure and quiet. Acetal bushings provide smooth operation and sound dampening qualities. Concave latch bar allows the Run Gate to be opened with your forearm if both your hands are occupied.

3. Horizontal and Vertical Rods

All rods are 6.35mm diameter solid stainless steel and welded at every intersection. Horizontal rods are spaced 152.4mm apart and vertical rods are 38.1mm apart. The result is a safe and rugged gate.

4. PVC Floors

Keep patients and boarding clients clean, dry and comfortable. Supplied in sections for easy removal and cleaning, they are supported by stainless steel stirrups (Raised Floor Run System Only).

5. Adjustable Legs

Front leg has adjustable levelling pad and rear leg has a 101.6mm telescopic adjustment to assure a level and square installation (Raised Floor Run System Only).

6. Horizontal Brace

The horizontal brace provides additional strength and is the same 31.75mm stainless steel tubing as the frame. All vertical rods are inserted into the frame and through the brace.

7. Isolation Panel

Available in standard 1219.2mm high or "total isolation". Constructed of two stainless steel sheets, one exterior and one interior, welded to the frame. Sound dampening material sandwiched between these two sheets prevents an "oil canning" affect.

8. Assembly Hardware

All assembly hardware, screws and barrel nuts are stainless steel.

9. Gates

Gates are available as all Grill Stainless Steel, half Glass half Grill, or all Glass Panels.

MOBILE FREE STANDING STAINLESS STEEL DOUBLE CAT SUITE



The Mobile Free Standing Stainless Steel Double Cat Suite provides a large amount of living space whilst offering a nurturing environment.

The Stainless Steel construction provides the best surface for disinfection and long service life.

All features have been designed to relieve the stress of your patient which leads to a safer environment for both feline and handler.


- Lockable door latch to prevent escapes
- Stainless steel door design discourages paw entrapment
- Silent latch mechanism eliminates noise and creates a stress-free environment for patients
- Integrated compartment divider can be removed for cleaning
- Portals can be opened and closed from the outside without opening kennel doors or disturbing patients
- Interior polymer components are made of chemical resistant Polyethylene (PE)
- End and Top Panels together with Stainless Steel Quiet Time Door Cover included

Mobile Free Standing Stainless Steel Double Cat Suite

Product Code Description

902.0103.24 Mobile Free Standing Stainless Steel Double Cat Suite

902.4830.20 Kennel: Width 1219.2mm x Height 762 mm x Depth 717.6mm with Cat Suite



Mobile Free Standing Stainless Steel Double Cat Suite Sizes

W (mm)	H1 (mm)	H2 (mm)	L1 (mm)	L2 (mm)	L3 (mm)
717.7	1739.9	762	1219.2	914.4	304.8

CAT CONDO™



All condos inside depth are 641mm deep not including latch. All condos outside depth are 673mm deep not including latch.

If you cater for cats, you know how important it is for them to have their own "space". Shor-Line's Cat Condo™ range gives them the ability to roam even when your practice is full.

Each Shor-Line Cat Condo™ is available as an individual unit, allowing you to choose from four different sizes to best fit your feline housing needs.

Because Shor-Line Cat Condos™ are modular it is easy for you to choose the sizes which best fit your requirements.

The following style of Cat Condos are available. Choose from:

- Stainless Steel or Acrylic Door
- Laminate or Acrylic Back



Shor-Line Cat Condos™ are constructed from moisture resistant board and thermally fused high-pressure laminates for an outstanding moisture repelling and wear resistant surface.

All panels and resting shelf edges are protected by 3mm PVC chip resistant material creating a watertight seal.

A horizontal pass through allows two or more Cat Condos™ to be connected for your clients that may be boarding more than one cat. An acrylic hatch locks securely in the open or closed position and the vertical portals can be open or closed with a removable, high density polyethylene hatch.

A unique "hands free" safety design allows you and your staff to open the condo door with a forearm while keeping both hands on your feline guest.

Another special Shor-Line feature is the unique rabbet rout design that creates a physical anchor for our high strength polyurethane adhesive watertight sealer. All vertical and horizontal panel joints, including the resting shelf, incorporate this feature.

Shor-Line can also supply the following to complement your Cat Condo Units:

- Storage Units with twin doors
- Storage Units with three drawers
- Storage Units with four drawers
- Single Drawer Units
- Mobile Storage Units
- Litter and Bedroom Areas

Please contact us with your area dimensions. Our staff will help you design Cat Condo Units just right for your practice.

PLASTIC KENNELS

Precision engineered to meet your requests for an alternative approach to animal kennels. Using technically advanced materials for durability and sanitation, these corrosion resistant Shor-Line plastic kennels are the perfect alternative for your animal holding areas. These kennels are ideal for animal holding after bathing or grooming, or to add to your existing holding cage system.

The one piece kennel shell is constructed of tough, chlorine resistant polyethylene plastic using a rotationally moulded process that eliminates stress points at seams and adds overall uniformity and rigidity to the unit. This plastic material also resists stains and daily exposure to disinfectants. A urine retaining lip is part of the design to catch spills.

The kennels are available in two sizes, medium and large (please see below for details). Also available are two styles of kennel; standard and a standard kennel with raised floor and removable collection pan (Quick Clean). The "Quick Clean" kennel features a removable collection pan thermoformed from high impact black polystyrene. This moulding process eliminates leaky seams and ensures years of use.





A black powder coated divider is available for the large kennel to separate into two smaller kennels.

All kennel bank units mount perfectly on our black powder coated mobile platforms.

The modular design allows custom units or our standard three, four and six units. The three unit model consists of two medium kennels mounted on top of one large kennel. The four and six unit models are made up of medium kennels only.

Shor-Line plastic kennels are a functional solution for animal holding. Designed by our engineers with the same goals as our other kennel products: to offer durability and value for your animal kennelling needs. An alternative to our famous stainless steel kennels.

Plastic Kennels

Product Code Description

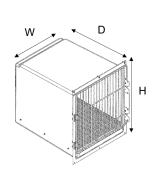
Plastic Kennel Assemblies

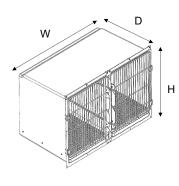
925.3000.02 3 Unit Plastic-Kennel Assembly (Includes Divider and Mobile Platform)

925.4000.02 4 Unit Plastic-Kennel Assembly (Includes Mobile Platform)925.6000.02 6 Unit Plastic-Kennel Assembly (Includes Mobile Platform)

Quick Clean Plastic Kennel Banks with Floor and Pan.

925.3000.12
 925.4000.12
 3 Unit "Quick Clean Plastic Kennel" Assembly with Floor, Pan, Divider and Mobile Platform
 925.4000.12
 4 Unit "Quick Clean Plastic Kennel" Assembly with Floor, Pan and Mobile Platform
 6 Unit "Quick Clean Plastic Kennel" Assembly with Floor, Pan and Mobile Platform





Plastic Kennels Sizes

Product	W (mm)	H (mm)	D (mm)
Medium Plastic Kennel	615.9	712.0	720.7
Large Plastic Kennel	1231.9	876.3	720.7

ISOLATION KENNELS



When there is the need to isolate potentially infectious clients, you can do so using the Parvo Kennel. Clean up is fast and easy due to the raised floor and sloped rear drainage systems. A second kennel unit can be stacked to allow up to two kennel units per base.


Parvo Kennel features:

- Disinfectant safe polyethylene kennel shell.
- Raised floor system which keep your client elevated thus minimising contact with their waste.
- Lexan door splatter guard and raised bottom retaining lip help to contain explosive diarrhoea.
- Sloped rear drainage system.

Isolation Kennels

Product Code	Description
925.3931.01	Parvo Kennel
925.2000.02	Upper Parvo Kennel
925.2000.03	Two Unit Parvo Kennel





Isolation Kennel Sizes

L (mm)	W (mm)	H1 (mm)	H2 (mm)
	including drain		
984 25	863.6	12192	7874

KENNEL ACCESSORIES (Stainless Steel Platforms)





Custom engineered for precision stacking and maximising rigidity of kennels, the Stainless Steel Stationary and Mobile Platform is designed to provide your kennels with maximum protection from possible dampness and drafts.

Stainless Steel Mobile Platform

- Large reinforced nylon castors and polyurethane wheels that will not mark floors
- Castors rotate 360 degrees for ease of movement
- All castors feature lock mechanisms to keep your kennel assembly stationary
- Allow 216mm height increase when planning your space requirements

Stainless Steel Stationary Platform

- Adjustable feet in each leg easily help level the Platform
- Allow between 203.2 mm and 235mm height increase when planning your space requirements

Standard Mobile Platform Sizes

Platforms are 717.7mm deep and 203.2mm high

Description	
Mobile Platform to fit Kennel: Width	457.2 mm
Mobile Platform to fit Kennel: Width	609.6 mm
Mobile Platform to fit Kennel: Width	762.0 mm
Mobile Platform to fit Kennel: Width	914.4 mm
Mobile Platform to fit Kennel: Width	1219.2 mm
Mobile Platform to fit Kennel: Width	1524 mm
${\sf MobilePlatformtofitKennel:Width}$	1828.8 mm
	Description Mobile Platform to fit Kennel: Width

Standard Stationary Platform Sizes

Platforms are 717.7mm deep and between 203.2mm and 235.0 mm high

Product Code	Description
	Stationary Platform to fit Kennel: Width 457.2 mm
802.2400.06	Stationary Platform to fit Kennel: Width 609.6 mm
802.3000.06	Stationary Platform to fit Kennel: Width 762 mm
802.3600.06	Stationary Platform to fit Kennel: Width 914.4 mm
802.4800.06	Stationary Platform to fit Kennel: Width 1219.2 mm
802.6000.06	Stationary Platform to fit Kennel: Width 1524 mm
802.7200.06	Stationary Platform to fit Kennel: Width 1828.8 mm



End and Top Panels

End Panels and Top Panels are the easiest way to give your individual kennel or kennel assemblies an attractive one piece finished look at one or both ends. Made of the same high quality stainless steel used on the kennel itself, they provide a lifetime of attractive and practical service.

They also eliminate any sharp edges that protrude from the kennel therefore reducing the possibility of cutting you or your patients. Cleaning of the kennel is also made easier as the End Panels and Top Panels give the kennel a smooth, flat surface.

End Panels and Top Panels are ordered separately and are easily attached at your premises.

All End Panels and Top Panels are 717.55 mm deep.



Standard End Panels Sizes

End Panels are 717.5mm deep

Product Code	Description
802.0018.51	Kennel End Panel to fit 457.2 mm high Kennel
802.0024.51	Kennel End Panel to fit 609.6 mm high Kennel
802.0030.51	Kennel End Panel to fit 762.0 mm high Kennel
802.0036.51	Kennel End Panel to fit 914.4 mm high Kennel

Standard Top Panel Sizes

Top Panels are 717.5mm deep

Product Code	Description
802.1800.00	Top Panel 457.2 mm wide
802.2400.00	Top Panel 609.6 mm wide
802.3000.00	Top Panel 762 mm wide
802.3600.00	Top Panel 914.4 mm wide
802.4800.00	Top Panel 1219.2 mm wide
802.6000.00	Top Panel 1524 mm wide
802.7200.00	Top Panel 1828.2 mm wide

Quiet Time Door Cover

Shor-Line Quiet-Time Door Covers provide isolation and solitude for clients during treatment or recovery.

The Quiet Time Door Cover features:

- Colour-fast blue nylon construction which is stain and snag resistant.
- 76 mm deep pocket which fits securely over the top of the kennel door.
- Clear vinyl window so client information can be displayed.
- Machine washable.



Quiet Time Door Cover Product Code Description


179.2424.00	Quiet Time Door Cover for Kennel : Width 609.6 mm x Height 609.6 mm
179.2430.00	Quiet Time Door Cover for Kennel : Width 609.6 mm x Height 762.0 mm
179.3030.00	Quiet Time Door Cover for Kennel : Width 762.0 mm x Height 762.0 mm
179.3630.00	Quiet Time Door Cover for Kennel: Width 914.4 mm x Height 762.0 mm

PVC Floors

Made from 14 gauge perforated steel, these PVC Floors allow you to clean your kennel floors without the need to disturb or remove your client. Patients are kept dry and clean as the floor sits 80 mm from the bottom of the kennel.

Non-toxic PVC coating is approximately 3 mm thick and covers the entire floor $\frac{1}{2}$

Floors for double door kennels are two piece.



PVC Floors

Product Code	Description
317.0098.00	PVC Floor to fit 457.2 mm wide Kennel
317.0098.01	PVC Floor to fit 609.6 mm wide Kennel
317.0098.02	PVC Floor to fit 762 mm wide Kennel
317.0098.03	PVC Floor to fit 914.4 mm wide Kennel
317.0098.04	PVC Floor to fit 1219.2 mm wide Kennel, single door
317.0098.05	Pair of PVC Floors to fit a Double Door Kennel 1219.2 mm
317.0098.45	Pair of PVC Floors to fit a Double Door Kennel 1524 mm
317.0098.46	Pair of PVC Floors to fit a Double Door Kennel 1828.8 mm
317.0098.99	PVC Floor to fit 457.2 mm wide: x Special 609.6 mm Depth
317.0098.99.7	PVC Floor to fit 609.6 mm wide: x Special 609.6 mm Depth
317.0098.99	PVC Floor to fit 762 mm wide: x Special 609.6 mm Depth
317.0098.99.1	PVC Floor to fit 914.4 mm wide: x Special 609.6 mm Depth



Dividers for use with Double Door Kennels

Our dividers provide a quick and affordable way to convert 1219.2 mm, 1524 mm and 1828.8 mm wide double door Shor-Line kennels into two smaller units.

Made from Thermal Formed ABS, the divider connects to a bracket at the back of the kennel to form a secure separation between each side.

The double door latch system can be quickly and easily removed with one hand when transferring your patient in and out of the kennel.

Dividers for use with Double Door Kennels

Product Code	Description
802.0030.01	Thermal formed Standard Depth Kennel Divider for 762.0 mm High Kennel
802.0036.01	Thermal formed Standard Depth Kennel Divider for 914.4 mm High Kennel







Record/Card & Plastic Medical Holders

Made from durable stainless steel with a chrome plated clip, your client's records will be kept securely attached to your kennel door.

- Twist and turn method attached holders easily to the horizontal bar of the kennel door.
- Clips on the Record Holder and Plastic Medication Holder and three sided pockets on the Card Holders hold your clients details secure.
- Plastic Medical Holder is constructed from polycarbonate material which is crack and shatter resistant.

Record/Card & Plastic Medical Holders

Product CodeDescription802.0010.03Stainless Steel Record Holder- Width 139.7 mm x Height 190.5 mm802.0010.04Stainless Steel Record Holder- Width 228.6 mm x Height 304.8 mm802.0000.01Card Holder- Width 127 mm x Height 76.2 mm802.0000.02Card Holder- Width 203.2 mm x Height 127 mm915.0200.04Medication and Record Holder 140 mm x 266 mm made from clear plastic915.0200.05Medication and Record Holder 228.6 mm x 380 mm made from clear plastic



Shor-Shelf© Cat Perching Shelf

The removable Shor-Shelf© allows cats to follow their natural instinct to jump and perch above the floor.

- Shelf is 177.8mm deep and adjusts to fit all 457.2mm, 609.6mm and 762 mm wide kennels.
- Unique flex-ends with special non-slip pads automatically adjusts to taper of kennel therefore no drilling or modification of the kennel is required.

Shor-Shelf© Cat Perching Shelf

Product Code Description

802.0006.00 CAT Perching Shelf: Adjustable



Animal Stretcher

The secure transport aid for injured or sedated patients.

- Heavy duty woven vinyl is durable and easy to clean.
- Frame is made form 25.4mm lightweight rigid tubing.
- Fitted with two 50.8mm wide body restraint straps.
- Maximum load weight 70kg.

Animal Stretcher

Product Code Description

918.0003.04 Animal Stretcher 1219.2 mm length



Litter Pans

Designed to provide easy care and clean-up. Made from heavy gauge stainless steel and is also autoclavable.

Available in 2 sizes.

Litter Pans

Product Code	Description
190.9000.03	CAT Litter Pan - 323.9 mm x 527 mm
190.9000.08	CAT Litter Pan - 323.9 mm x 263.5 mm

Water & Feed Bowls

These heavy-duty bowls are easy to clean, autoclavable and provide the maximum resistance to dents, wear and tear and abuse.

The Stainless Steel Feed and Water Bowls features:

- Polished stainless steel which make it easy to clean.
- Bowls can be nested for storage.
- 945 ml and 1.89L are designed for use with Shor-Line bowl mounting brackets.
- Brackets are constructed of stainless steel and are easy to install.

Water & Feed Bowls

Product Code	Description
890.0200.01	Feline Bowl with Cage Door Mounting Bracket-350 ml (3/8 Quart)
190.9000.09	Stainless Steel Bowl - 473 ml (1 Pint)
190.9000.05	Stainless Steel Bowl-945 ml (1 Quart)
190.9000.06	Stainless Steel Bowl-1.89lt(2 Quart)
802.0002.00	Stainless Steel Bracket for Stainless Steel Bowl-945 ml (1 Quart)
802.0003.01	Stainless Steel Bracket for Stainless Steel Bowl-1.89lt (2 Quart)



Fetch Pole

Designed for safety, the Fetch Pole is light weight, strong and easy to use.

Simply slip the cable noose over the animal's head and tighten by pulling the end of the cable. A release knob on the handler's end instantly widens the noose to free the animal.

- Soft plastic tubing surrounds the noose cable and the end of the pole for animal's safety.
- Two non-slip grips provide secure control for the animal handler.
- Available in three lengths, 914.4mm, 1219.2mm and 1524mm.

Fetch Pole

Product Code	Description
918.0002.03	Fetch Pole 914.4 mm length
918.0002.04	Fetch Pole 1219.2 mm length
918.0002.05	Fetch Pole 1524 mm length



Animal Handling Gloves

Made from elk hide, this Animal Handling Glove has double thickness leather on index finger and back of thumb for added protection. Available in large and small sizes.

Animal Handling Gloves

Product Code

918.0001.01	Animal Handling Gloves - Large
918.0001.05	Animal Handling Gloves - Medium
918 0001 02	Animal Handling Gloves - Small

Description





Gauntlet Gloves

Made from elk hide, this Gauntlet Animal Handling Glove has double thickness leather on index finger and back of thumb for added protection.

Description

- 482.6mm length gauntlet
- Overall length is 685.8mm
- Available in large and small

Gauntlet Gloves

Product Code

918.0001.03	Long Gauntlet Animal Handling Gloves- Large.50 cm
918 0001 04	Long Gauntlet Animal Handling Gloves-Small 50 cm

Infusion Pump Holder

Mounts easily onto any Shor-Line kennel and provides stable support for your infusion pump. It also allows for direct access to the infusion pump displays and controls.

- Weight of the pump and a twist clasp locks the holder onto the kennel bars
- Adjustable height with dual horn bag hooks

Infusion Pump Holder

Product Code Description

802.0011.00 Infusion Pump Holder



Kennel Door I.V. Holder

Keep your floor space clear by attaching your fluids to a kennel door.

- Easily attaches to any Shor-Line kennel door.
- 482.6mm holder adjusts from 50.8mm to 406.4mm above the point of attachment to the door; 889mm holder adjusts from 50.8mm to 812.8mm

Kennel Door

Product Code	Description
802.0001.00	Kennel door I.V. Holder length 482.6mm
802.0001.01	Kennel door I.V. Holder length 889.0mm

17





Single Oxygen Doors

If you have patients in need of increased oxygen, simply remove your stainless steel kennel door and replace it with an oxygen door.

The 6.4 mm thick plexiglass door is designed with a 25.4mm frame, providing an inexpensive therapy unit.

Humification of oxygen is provided by a semi disposable humidifier (3 supplied). Temperature of the aerosoled solutions can be increased or decreased by adding ice or heated water to the attachable chamber.

A digital display monitors temperature/humidity without the need to open the Oxygen Door.

Single Oxygen Doors

Product Code	Description
914.2424.10	Oxygen Door to fit 609.6mm x 609.6mm Kennel
914.2430.10	Oxygen Door to fit 609.6mm x 762mm Kennel
914.3024.10	Oxygen Door to fit 762mm x 609.6mm Kennel
914.3030.10	Oxygen Door to fit 762mm x 762mm Kennel
914.3630.10	Oxygen Door to fit 914.4mm x 762mm Kennel

Conversion Kit

You can easily convert your double door kennel into an oxygen therapy unit.

The conversion kit comprises of a clear plexiglass door for the 1219.2mm wide \times 762mm high double door kennel (does not include 609.6mm \times 762mm Oxygen Door product code 914.2430.10 which is sold separately).



Conversion Kit

Product Code Description

914.2430.11 Conversion Kit for use with 914.2430.10 to 914.2430.11 Double Door Kennel

Hygrometer/Thermometer

Digital readout which displays temperature and humidity. This comes as standard equipment on all Oxygen Doors but can also be purchased separately.

- Maximum and minimum memory function
- Centigrade or Fahrenheit temperature readout options

Hygrometer/Thermometer

Product Code Description

025.0005.00 Hygrometer/Thermometer





Humidifier

This Humidifier delivers moist oxygen to alleviate drying of the bronchial passages. This comes as standard equipment on all Oxygen Doors but can also be purchased separately.

- Semi disposable
- Can be cleaned and reused several times

Humidifier

Product Code Description


025.0004.00 Humidifier for use with Oxygen Doors

P.V.C. Floor for kennels with Oxygen Doors

Made from 14 gauge perforated steel, these PVC Floors allow you to clean your kennel floors without the need to disturb or remove your client. Patients are kept dry and clean as the floor sits 80 mm from the bottom of the kennel.

Non-toxic PVC coating is approximately 3 mm thick and covers the entire floor.

Floors for double door kennel are two piece.



P.V.C. Coated Grill Floor for kennels with Oxygen Doors

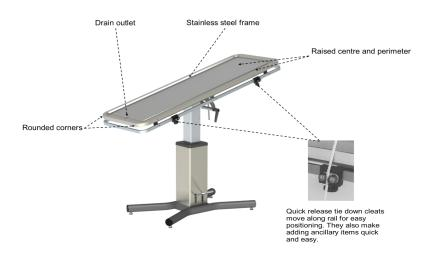
Product Code	Description
317.0098.06	P.V.C Floor to fit 609.6mm wide Kennel with O2 Door
317.0098.19	P.V.C Floor to fit 762mm wide Kennel with O2 Door
317.0098.07	P.V.C Floor to fit 914.4mm wide Kennel with O2 Door
317.0098.08	P.V.C Floor to fit 1219.2mm wide Kennel double door with O2 Door

SURGERY TABLES



Continuum Flat Top Hydraulic Base Surgery Table

- Maximum working height of table top 1041mm
- Minimum working height of table top 775mm
- Maximum load weight 113kg
- All stainless steel top with fully rounded corners
- Slight centre elevation with shallow trough around the table top edges
- Near vertical positioning
- Attachment rail on all sides of the table
- Four sliding quick release cam cleat tie down attachments
- Table base is designed so that the surgeon and other surgical equipment can come into close proximity to the table
- Four levelling screws to allow you to adjust the table base





Continuum Flat Top Hydraulic Base Surgery Table

Continuum Flat Top Hydraulic Base Surgery Table Size

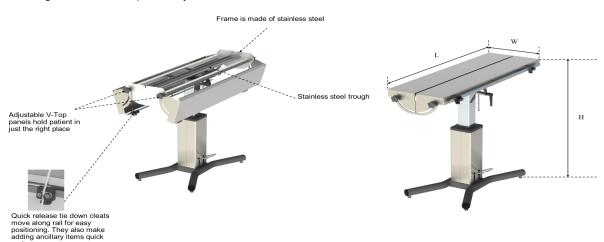
Product Code	Description	W (mm)	H (mm) min	H (mm) max	L (mm)
903.4000.04	Continuum Flat Top Hydraulic Base	559	755	1041	1524
	Surgery Table				

SURGERY TABLES



Continuum V-Top Hydraulic Base Surgery Table

- All Stainless Steel top
- Maximum Height 1041mm
- Minimum Height 775mm
- Maximum load weight 113kg
- A 76.2mm wide stainless steel trough collects fluid runoff into a drain outlet
- New design top panels open 270° for easy access to the trough for removal of surgical waste.
- Near vertical positioning
- Attachment rail on either side of the table
- Four sliding quick release cam cleat tie down attachments
- Table base is designed so that the surgeon and other surgical equipment can come into close proximity to the table
- Four levelling screws to allow you to adjust the table base



Continuum V-Top Hydraulic Base Surgery Table

Continuum V-Top Hydraulic Base Surgery Table Size

Product Code	Description	W (mm)	H (mm) min	H (mm) max	L (mm)
903.4100.01	Continuum V-Top Hydraulic Base Surgery Table	482.6	775	1041	1473

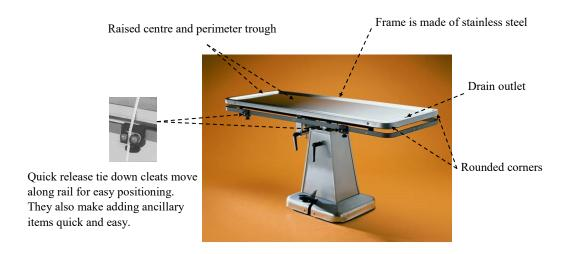
<u> Tables</u>

SURGERY TABLES



Classic Flat Top Surgery Table

- All Stainless Steel
- Maximum Height 996.9 mm
- Minimum Height 730.2 mm
 - Maximum load weight 136kg
- Fully rounded corners on table top
- Slight centre elevation with shallow trough around the table top edges
- 360° revolving capability and near vertical positioning
- Attachment rail on all sides of the table
- Four sliding quick release cam cleat tie down attachments
- Available with foot operated Hydraulic Base or Electric Lift Base
- Table Base has the option of offset wheels for ease of movement and excellent positioning



Classic Flat Top Surgery Table

Surgery Table is 558.8 mm wide x 1524mm long x between 730.2 & 996.9 mm high

Product Code Description

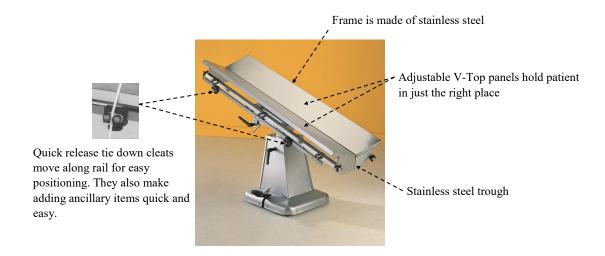
903.4000.00 Flat-Top Surgery Table with Hydraulic Lift base 903.4020.01 Flat-Top Surgery Table with Electric Lift base

SURGERY TABLES



Classic V-Top Surgery Table

- All Stainless Steel
- Maximum Height 1041.4mm
- Minimum Height 774.7mm
- Maximum load weight 136kg
- Two V-Top panels adjust independently from either end of the table
- 360° revolving capability and near vertical positioning
- Attachment rail on either side of the table
- Two sliding quick release cam cleat tie down attachments
- 762mm stainless steel trough centred under the two V-Top panels
- Available with foot operated Hydraulic Base or Electric Lift Base
- Table Base has the option of offset wheels for ease of movement and excellent positioning



Classic V-Top Surgery Table

Surgery Table is 482.6 mm wide x 1473.2 mm long x between 774.7 & 1041.4 mm high

Product Code Description

903.4100.00 V -Top Surgery Table with Hydraulic Lift base 903.4120.01 V - Top Surgery Table with Electric Lift base

SURGERY TABLE ACCESSORIES

Wheels for Surgery Table

Featuring two castors, the Wheels for Surgery Table can be easily fitted to your existing Shor-Line Surgery Table.

- Surgery Table can be moved by lifting the opposite side to the wheels and pushing the table top.
- Stability is not an issue as the Surgery Table remains on its levelling legs until the table is lifted.





Wheels for Surgery Table

Product Code Description

803.0002.02 Wheels for Surgery Tables

Height Extension

This Height Extension is designed to raise the working surface of your Flat Top or V-Top Surgery Table by 152.4mm.

- Made from 100% Stainless Steel
- Supplied with all necessary fixings

Height Extension

Product Code Description

803.4000.07 Surgery Table Height Extension



SURGERY TABLE ACCESSORIES



Table IV Holder

The Table IV Holder features a 1219.2mm long IV pole.

- Fits both V-Top and Flat Top Surgery Tables.
- Locks into any position along the attachment rail.
- Kit includes dual hook IV pole and sliding block

Table IV Holder

Product Code Description

803.0006.10 Table I.V. Holder

Thoracic Positioner

The Thoracic Positioner is ideal for holding your patients in the desired position, allowing you to operate efficiently without any assistance.

• Sure-grip rubber feet hold your Thoracic Positioner in place on any flat top surface or surgery table.



Product Code Description

803.0003.00 Thoracic Positioner





Collecting Pail

This large 11.8L capacity Collecting Pail features a free swinging handle for use with all surgery tables designed to hold collecting pails.

Made from 100% seamless, non-corrosive stainless steel.

Collecting Pail

Product Code Description
190.9000.04 Collecting Pail

SURGERY TABLE ACCESSORIES

Kick Bucket

This stainless steel Kick Bucket is made of heavy duty stainless steel.

- The bucket nests into a frame made from a stainless steel band.
- Four 50.8mm hard rubber conductive wheels allow the bucket and frame to be easily moved.
- Supplied with 12.3L capacity bucket.
- For protection of other equipment and the bucket itself, the frame is wrapped with a heavy duty conductive rubber bumper.



Kick Bucket

Product Code Description 904.9001.01 Kick Bucket



Vacu Positioner Kit

This Vacu Positioner Kit holds patients in position for X-Ray and surgery while preventing heat loss.

- Eliminates the use of sandbags, adhesive tape or bolsters.
- Safe and durable, made from an extremely strong plastic material which is compatible commonly used disinfectants.
- Kit comes complete with two Vacu-Positioner pads, 762 mm long air hose and a vacuum pump.

Vacu Positioner Kit

Product Code Description

914.0002.00 Vacu Positioner Kit

Anti-Fatigue Mats

The Anti-Fatigue Mat is an ideal aid for minimising leg and back discomfort from standing during long procedures or surgeries.

Features a dual-density closed cell foam.

- Help to distribute weight without making you feel "unstable".
- The mat is 12mm thick with tapered and rolled edges which and can easily be cleaned with soap and water.



Anti-Fatigue Mats

Product Code	Description
803.0100.05	Anti Fatigue Mat 48" x 24" (Pad dimensions 1219 mm x 609 mm)
803.0100.06	Anti Fatigue Mat 48" x 36" (Pad dimensions 1219 mm x 914 mm)
803.0100.07	Anti Fatigue Mat 36" x 24" (Pad dimensions 914 mm x 609 mm)

Н

ELECTRIC LIFT TABLES

Cojack-Plus Multi-Purpose Table

The Cojack-Plus Multi-Purpose Table meets all your patient lifting, exam, transport and surgical procedure needs.

The footswitch operates a dual rechargeable 24 volt actuator system that lifts up to 113kg.

The Cojack-Plus Multi Purpose Table features:

- Stainless steel top with raised edges to prevent fluid run-off.
- Drain opening with hook for a collection pail.
- Two tie down restraint cleats on each side for secure animal transport.
- Adjustable IV holder.
- Four non-marking bumpers.
- Four nylon swivel and locking castors provide easy manoeuvrability.

Cojack-Plus Multi Purpose Table

Cojack-Plus Multi Purpose Table Sizes

Product Code	Description	W (mm)	H (mm) min	H (mm) max	L (mm)
903.3130.01	Cojack Plus Multi Purpose Surgery and	558.8	355.6	1016.0	1524.00
	Procedure Table				



Mobile Animal Lift Table

The Shor-Line Mobile Animal Lift Table is ideal for lifting injured and post operative patients, saving time and effort.

- Maximum Load 90.7kg.
- Stainless Steel Top with raised edges to prevent fluid run-off.
- Bronze load bearings ensure long life and quiet operation.
- Four fixed tie-downs for animal restraint.
- Four non-marking bumpers.
- Full charge in just 240 minutes.
- Four nylon swivel and locking castors provide easy manoeuvrability.

Mobile Animal Lift Table Sizes

Product Code	Description	W (mm)	H (mm) min	H (mm) max	L (mm)
903.3120.00	Mobile Animal Lift Table	508 (Overall 787)	273	950	1130 (overall 1320)



Blue-Line by SHOR-LINE SINCE 1927

Blue-Line Table Top

- Gently radiused corners and laminated polyurethane edging.
- Holds up to one litre of fluid.
- No-Drip profile seamlessly surrounds the entire exam top.
- Examination surface is stainless steel.
- Table top dimensions are 1117.6 mm long x 558.8 mm wide x 25.4 mm high.

Blue-Line Mobile Preparation Table - with fixed shelf Product Code 903.1120.10

Built for service and unlimited use, you'll easily accommodate even your larger patients with this over sized table top. An additional shelf is supplied for added versatility.

- Features a 100% heavy gauge stainless steel Blue-Line Table Top and is attached to a welded tubular stainless steel frame.
- Four locking castors
- Overall dimensions, 1117.6 mm long x 558.8 mm wide x 927.1 mm high





Blue Line Examination Table on Legs - with adjustable feet Product Code 903.1520.10

- Features a 100% heavy gauge stainless steel Blue-Line Table Top and is attached to a welded tubular stainless steel frame.
- Centre bar ensures a rigid construction.
- Four adjustable feet.
- Overall dimensions, 1117.6 mm long x 558.8 mm wide x 889 mm high



Examination Table with Hydraulic & Electric Base

- Maximum Height 1041 mm
- Minimum Height 508 mm
- Stainless Steel Table Surface with raised edges to prevent fluid run-off
- Dimensions of Table Top 1168 mm x 635 mm
- Maximum Load Weight 90 kg
- Foot pedal locks the table at the desired height
- Electric Motor 240V with full CE approval

Examination Table with Hydraulic & Electric Base Sizes

Product Code	Description	W (mm)	H (mm) min	H (mm) max	L (mm)
903.1240.02	Examination Table with Hydraulic Base	635	508	1041	1168
903.1240.01	Examination Table with Electric Base	635	508	1041	1168

Examination Table with Pedestal Base

Made from one piece of die-formed Stainless Steel, the table top has raised edges to prevent fluid runoff.

• Heavy base has adjustable feet in each leg easily help level the table.



Examination Table with Pedestal Base

Product Code	Description	W (mm)	H (mm)	L (mm)
903.1110.00	Examination Table with Pedestal Base	508	889	1130.3

Mark II Examination Table with Cabinet Base

This table allows for 360 degree access around your patient and has ample storage for all of your instruments and supplies. Heavy base has adjustable feet in each leg easily help level the table.

- Stainless Steel one piece die-formed top has raised edges to prevent fluid runoff
- Recessed foot space around the base allows for a comfortable position from all sides.
- Cabinet has five drawers and one large storage space.
- Recessed handles on door and drawers prevent clothes from snagging.



Examination Table with Cabinet Base

Product Code	Description	W (mm)	H (mm)	L (mm)
903.1000.10	Mark II Examination Table with Cabinet Base	508	889	1130.3



Stationary Wall-Mount Examination Table


This large table provides unobstructed foot and leg room while maximising your floor space.

- Stainless Steel one piece die-formed top has raised edges to prevent fluid runoff.
- Rounded corners let you work comfortably from any angle.
- Storage drawer for convenient storage of frequently used supplies.

Stationary Wall-Mount Examination Table

Product Code Description W (mm) L (mm)
903.1030.00 Stationary Wall Mount Examination Table 558.8 1168.4





Fold-up Wall-Mount Examination Table

When folded against the wall, the Fold-up Wall-Mount Examination Table only extends 165 mm leaving your room free for other purposes.

- Uses torsion spring technology which allows you to easily and safely raise and lower the table.
- Adjustable counterbalance spring for fine adjustment.
- Adjustable stop allows for exact levelling of the work top.
- Stainless Steel one piece die-formed top has raised edges to prevent fluid run off.
- Fluid retaining shelf collects fluid run off if table is lifted be fore it is cleaned.
- Rounded corners let you work comfortably from any angle.

Fold-up Wall-Mount Examination Table

Product Code	Description	W (mm)	L (mm)
903.1130.04	Fold-up Wall-Mount Examination Table	558.8	1117.6



INSTRUMENT TABLES



Mobile Instrument Table

This convenient, versatile table is sized to fit easily over all standard small animal surgery tables. The large work surface provides ample room for your instruments and/or monitoring equipment.

- Handle adjusts the table top height from 1016mm to 1346.2mm which neatly slides under the table when not in use.
- Table work surface measures 1016mm long x 584.2mm wide.
- Four castors are equipped with locking brakes which keep the table in the desired position.

Mobile Instrument Table

Product Code	Description	L1 (mm)	L2 (mm)	W (mm)	H minimum (mm)	H maximum (mm)
903.2003.00	Mobile Instrument Table	1016.0	838.2	584.2	1016.00	1524.0

INSTRUMENT TABLES



Mayo Stand

This Mayo Stand is compact in size but large enough for most surgical procedures.

- Legs and base are constructed of chrome plated steel tubing
- Tray is constructed of stainless steel.
- Height is adjustable from 863.6 mm to 1346.2 mm with easy slide extension posts.
- Two grey hard rubber castors allow for easy movement.

Mayo Stand

Product Code Description 803.0010.00 Mayo Stand

Mobile Instrument Stand

This Mobile Instrument Stand is compact in size but large enough for most surgical procedures.

- Post is constructed from chrome.
- Tray is constructed of stainless steel.
- Height is fully adjustable from 698.5mm to 1219.2mm and secured in place by a positive action screw lock.
- Post is fixed onto a base of epoxy coated steel which includes four heavy duty rubber castors.



Product Code Description

803.0010.01 Mobile Instrument Stand



Mobile Preparation Table

Built for service and unlimited use, you'll easily accommodate even your larger patients with this over sized table top. An additional shelf is supplied for added versatility.

- Features a 100% heavy gauge stainless steel top with raised edges and is attached to a welded tubular stainless steel frame.
- Four locking castors

Mobile Preparation Table

Product Code	Description	L (mm)	W (mm)	H (mm)
903.1120.04	Mobile Preparation Table	1130.3	508.0	863.6



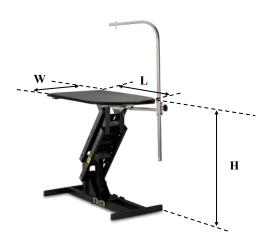
ELITE GROOMING TABLES



Elite Grooming Table with Hydraulic & Electric Base

Ergonomically designed to allow the groomer to effortlessly position the pet during the grooming process.

- Maximum Table Top Height 1041 mm
- Minimum Table Top Height 508 mm
- Dimensions of Table Top 1016 mm x 660 mm
- Polyurethane coated table top provides a secure and comfortable surface for the pet
- Maximum Load Weight 90 kg
- Grooming arm can be locked in 5 positions and raised between 560mm to 990mm from the table top and rotate 180 degrees
- Foot pedal locks the table at the desired height (Hydraulic Base Only)



Elite Grooming Table with Hydraulic & Electric Base

Product Code	Description
903.3220.19	Elite Electric Lift Grooming Table PLUM
903.3220.20	Elite Electric Lift Grooming Table GREEN
903.3220.21	Elite Electric Lift Grooming Table ORANGE
903.3220.22	Elite Electric Lift Grooming Table PINK
903.3220.23	Elite Electric Lift Grooming Table SILVER VEIN

Elite Grooming Table with Hydraulic & Electric Base Sizes

W (mm)	H (mm) min	H (mm) max	L (mm)
660	508	1041	1016

TUB TABLES



White Laminate Knee Space Tub Table

Dirty procedures in practice require extensive clean-up. All of these procedures become easier, cleaner and more efficient when

performed on our Multi-Purpose Tub Table.

- Rounded knee-space which eliminates sharp corners and edges and improves comfort during procedures.
- Recessed 2 piece grill makes removal and clean-up quicker and easier.
- 3 mm PVC wrapped on all doors and drawer edges to prevent chipping and for additional moisture protection.
- Cabinets are constructed of 19 mm Moisture Resistant Board.

White Laminate Knee Space Tub Table Sizes

Product Code	Description	W (mm)	H (mm)	L (mm)
904.4000.10	Knee Space Tub Table with Door & 3 Drawers 152.4mm deep Right Hand Knee Space 1540 mm long	634	922	1540
904.4000.11	Knee Space Tub Table with Door & 3 Drawers 152.4mm deep Left Hand Knee Space	634	922	1540
904.4100.10	$1540\mathrm{mm}$ long Knee Space Tub Table with Door & 3 Drawers 152.4mm deep Right Hand Knee Space 1166 mm long	634	922	1166
904.4100.11	Knee Space Tub Table with Door $\&$ 3 Drawers 152.4mm deep Left Hand Knee Space 1166 mm long	634	922	1166

All Stainless Steel Tub Table

Many procedures in practice require extensive clean-up; dentistry, surgery preparation, minor surgery and grooming to name a few. All of these procedures become easier, cleaner and more efficient when performed on a Shor-Line Multi-Purpose All Stainless Steel Tub/ Table.

- Rounded knee-space which eliminates sharp corners and edges and improves comfort during procedures.
- Recessed 2 piece grill makes removal and clean-up quicker and easier.
- 1 Door and 3 large solid panel drawers that fully extend. (taps not included).



All Stainless Steel Tub Table Sizes

Product Code	Description	W (mm)	H (mm)	L (mm)
904.5000.00	Knee Space Tub Table with Door $\&$ 3 Drawers 152.4mm deep Right Hand Knee Space 1540 mm long	634	922	1540
904.5000.01	Knee Space Tub Table with Door & 3 Drawers 152.4mm deep Left Hand Knee Space 1540 mm long	634	922	1540
904.5000.07	Knee Space Tub Table with Door $\&$ 3 Drawers 152.4mm deep Right Hand Knee Space 1166 mm long	634	922	1166
904.5000.08	Knee Space Tub Table with Door $\&$ 3 Drawers 152.4mm deep Left Hand Knee Space 1166 mm long	634	922	1166

TUB TABLES

Tub Table with Stainless Steel Legs

Many procedures in practice require extensive clean-up; dentistry, surgery preparation, minor surgery and grooming to name a few. All of these procedures become easier, cleaner and more efficient when performed on a Shor-Line Tub Table with Stainless Steel Legs.

- All Stainless Steel Tub and frame so suitable for any area with high humidity and or wet floors.
- Recessed 2 piece grill make removal and clean-up quicker an easier.
- 4 Adjustable feet. (taps not included).



Tub Table with Stainless Steel Legs Sizes

Product Code	Description	W (mm)	H (mm)	L (mm)
904.3000.00	Tub/Table with Stainless Steel Legs 152.4 mm deep x 1536.7 mm long Tub/Table with Stainless Steel Legs 406.4 mm deep x 1536.7 mm long	627.06	914.4	1536.7
904.3001.00		627.06	914.4	1536.7
904.3100.00	Tub/Table with Stainless Steel Legs 152.4 mm deep \times 1168.4 mm long Tub/Table with Stainless Steel Legs 406.4 mm deep \times 1168.4 mm long	627.06	914.4	1536.7
904.3101.00		627.06	914.4	1536.7

TUB TABLE ACCESSORIES

Stainless Steel Solid Top

Formed from a solid sheet of heavy gauge stainless steel, this removable Solid Top fits neatly over our Tub Table to provide a solid work surface.

Stainless Steel Solid Top

Product Code	Description	L (mm)	W (mm)
804.3004.03	Stainless Steel Solid Top for all Tub Tables 1536.7 mm in length	1204.9	631.8
804.3104.03	Stainless Steel Solid Top for all Tub Tables 1168.4mm in length	849.3	625.5





Economy Deck Mounted Mixing Faucet

Featuring a wide radius gooseneck nozzle with aerator and automatic diverter, water is directed over the centre of the Tub Table where you need it most. Large 101.6mm long faucet handles allow activation with wrist or forearm.

Also included is a pre-rinse sprayer with 1727.2mm flexible stainless steel hose. A 50.8 mm spray nozzle head directs water flow where you need it.

Economy Deck Mounted Mixing Faucet

Product Code Description

804.0006.51 Economy Deck Mounted Mixing Faucet

TUB TABLES ACCESSORIES



Deck Mounted Economy Faucet

Featuring a wide radius gooseneck nozzle with aerator and automatic diverter, water is directed over the centre of the Tub Table where you need it most. Large 101.6mm long faucet handles allow activation with wrist or forearm.

Also included is an aluminium pre-rinse sprayer with 1727.2mm flexible vinyl hose. A 50.8 mm spray nozzle head directs water flow where you need it.

Deck Mounted Economy Faucet

Product Code Description

804.0006.50 Deck Mount Economy Faucet, Vinyl Hose and Aluminium Spray Head

Deck Mounted Mixing Faucet

This Deck Mount Mixing Faucet has a 304.8mm swing away nozzle and self closing spray head. The 2438.4 mm long stainless steel hose will extend the length of the Tub Table and allow rinsing of hard to get areas.



Deck Mounted Mixing Faucet

Product Code Description

804.0006.10 Deck Mounted Mixing Faucet



Lavatory Faucet with Hose and Spray

The Lavatory Faucet with Hose and Spray features a 203.2mm swing spout and 1219.2mm vinyl hose with automatic spray diverter. Water is automatically diverted to the spray when handle is used.

Lavatory Faucet with Hose and Spray

Product Code Description

804.0006.03 Lavatory Faucet with Hose and Spray

Pre Rinse Unit

The Pre Rinse Unit features:

- Polyurethane hose with Stainless Steel outer sleeve
- Brass interior to spray valve
- Stainless Steel compressed safety return spring
- 304.8mm adjustable wall bracket
- Robust and stylish design with maximum flexibility




Pre Rinse Unit

Product Code Description

SAGE.SPR.8-8 Pre Rinse Unit

BATHING/GROOMING TUB TABLES



Backsplash Grooming Tubs

Made from heavy gauge Stainless Steel, these tubs are designed for the bathing and grooming area. Stainless Steel backsplash help to walls from water, shampoo and disinfectants.

- Tub frame available in 609.6mm, 762mm or 914.4mm heights (please specify when ordering).
- Choice of right hand or left hand drain (please specify when ordering).

Backsplash Grooming Tub Table Sizes

Product Code	Description	W (mm)	H1 (mm)	H2 (mm)	L (mm)
904.0400.13	1066.8mm Long x 406.44mm Deep Left Hand & Right Hand backsplash	620.7	1524.0	406.4	1066.8
904.0400.27	1447.8mm Long x 406.44mm Deep Left Hand & Right Hand backsplash	620.7	1524.0	406.4	1447.8

Elite Grooming Tub Table

This tub's construction features the same tube frame as our kennels, a one piece-backsplash and adjustable feet, making it sturdy whether it's free-standing in a room or placed against a wall.

- Radiused corners on all corners of the Tub means no 90° edges that clothing can get stuck on.
- Featuring our innovative STAMP (STeprAMP) system that collapses steps into a ramp.
 The STAMP system provides two functions in one and conveniently folds away under the shower for storage while not in use.
- Slide in and slide out steps/ramp can be operated without bending down. No hands required.
- Slip resistant tread on steps/ramp.
- PVC Coated Tub Floors have the option of a floor panel set upon the rails to raise the showering platform to a more convenient showering level.
- Door is completely removable and features the same hinges that are used on our kennels
- Door latch is easy to use and constructed of the same long lasting material as our hinges.
- Sliding restraint ring design allows dogs to be turned around in the tub without detaching the safety lead.
- Supply Caddy can be completely removed and 2 plugs are provided to close the mounting holes.
- Includes: Supply Caddy, 2 PVC Coated Tub Floor Panels, Hair Trap Drain Insert and Restraint Ring.
- Plumbing fixtures are not included and may be purchased separately.



Product Code	Description	W (mm)	H (mm)	L (mm)
904.0702.31	Elite Grooming Tub Right Hand Door, Left Hand Drain	609.6	1524.0	1403.0
904.0702.30	Elite Grooming Tub Left Hand Door, Right Hand Drain	609.6	1524.0	1403.0



BATHING/GROOMING TUB TABLE ACCESSORIES

Wall Mount Faucet

Water is automatically diverted to the light-weight aluminium spray head when handle is used.

Vinyl coil hose easily extends and retracts.



Wall Mount Faucet

Product Code Description

804.0011.52 Wall Mount Faucet with Aluminium Spray Head and heavy duty vinyl hose

SURGEONS SCRUB SINK



Surgeons Scrub Sink

Compact wall mounted sink is ideal for use in operating theatres and examination rooms.

Manufactured from pristine finished Stainless Steel these sink units feature a fully welded construction with rounded corners to eliminate sharp edges.

All necessary fixing brackets supplied.



Construction Material: 304 Stainless Steel.

Finish: Pristine finish.

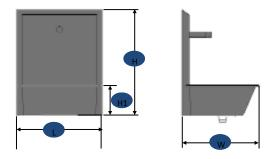
Plumbing requirements: Pre-mixed water.

Outlet 1 1/2" BSP (M)

Min. Water Pressure: 1 bar.

Surgeons Scrub Sink Size

W (mm) L (mm) H (mm) H1 (mm)
550 750 737 250



Surgeons Scrub Sink Product Codes

Product Code Description

904.0200.04 Scrub Sink with Mixer Tap

WEIGHING EQUIPMENT



K9-W8 Scale Features

Shor-Line Canine Scales provide accurate, reliable and repeatable weights in both kilograms and pounds.

- Display available as Post Mount or Wall Mount
- Stainless Steel Platform
- Four ultra low profile load cells at each corner of the Platform which provides accurate and reliable weights in kilograms and pounds
- A liquid resistant shroud that spans the length of the Platform provides protection from cleaning and also protects the load cells from water ingress
- Large, easy to see backlit LCD screen with 25.4mm high numbers
- 136kg (300lb) capacity
- Tare, Recall, kg/lbs, Light, Free/Lock functions
- Display operates on AC adaptor or 4 AA Batteries
- Grey, ribbed, non-skid mat to provide solid patient footing
- Fluid retaining lip which prevents runoff
- 2m data cable
- Post Mounted Display is 933mm from the floor



K9-W8 Scale Platform Size

W (mm)	L (mm)	H (mm)	
571 5	1130.3	63.5	

K9-W8 Scale Product Codes

Trouder Godo	Description.
905.5010.40	K9-W8 Scale with Post Mounted Readout
905.5010.30	K9-W8 Scale with Remote Mounted Readout

Description

Feline Scale

Product Code

Compact in size which saves worktop space but large enough to accurately weigh your largest feline patients.

The Feline Scale features:

- Push button zero/tare weight
- Kilogram/pound switch
- 20kg/44lb capacity in 10g/0.02lb increments
- Removable tray for easy cleaning
- 9 Volt battery included



Product Code Description 905.0400.01 Feline Scale



PRELUDE SURGERY LIGHTS

The Prelude Surgery Lights offer all the benefits of comfort and energy savings with the supreme quality of Shor-Line.

The 18 highly efficient bulbs produce very low heat which provides a comfortable working environment.

Controlling the brightness and position of your light is essential. With the use of the dimming switch, you will be able to adjust the brightness from 40,000 to 90,000 Lux. The easy to operate and drift free arm system will ensure that the most comfortable position is achieved.

Available as Single Ceiling, Dual Ceiling, Wall and Mobile options.



Optical (measured at 1 metre)	18 White Light LED's with individual parabolic reflectors
Central Illuminance (Ec)	90,000 Lux
Light field Diameter (d10)	242mm
Light field Diameter (d50)	142mm
Adjustable Dimming	40,000 to 90,000 Lux
LED Life	75,000 + Hours
Depth of Illumination	782mm
Light Pattern	152mm
Colour Temperature	4,500° K
Colour Rendering Index (Ra)	90

Surgery Light Product Codes

Product Code Description
913.8000.00 Prelude LED Ceiling Mount Surgery Light, Single Head
913.8000.01 Prelude LED Ceiling Mount Surgery Light, Double Head
913.8000.02 Prelude LED Wall Mount Surgery Light, Single Head

913.8000.03 Prelude LED Mobile Surgery Light

DISINFECTANT

Quinticare Plus Disinfectant Detergent

Quinticare Plus is the disinfectant choice of professionals including Veterinary Surgeons and Veterinary Hospitals.

- Quinticare Plus does NOT contain harmful Phenols, Aldehydes or Alcohol.
- Quinticare Plus is NON-toxic, NON-corrosive, NON-staining, NON-tainting and a NON-irritant at all working dilutions.
- Quinticare Plus ar working dilutions has neutral pH of approximately 7.6.
- There is no need to wash away with water after application and can be immediately brought
 into direct contact with humans and animals whilst still wet saving you valuable time which can
 be better spent caring.
- Quinticare Plus is kind to the environment being water based and biodegradable.



Effective Against

Harmful viruses, bacteria and fungi including Canine Parvovirus, Feline Immundeficiency Virus, Feline Leukaemia Virus, Tuberculosis, Avia Flu, MRSA, E.coli...

Quinticare Plus Product Codes

Product Code Description

806.0002.09 Quinticare Plus: 5 Litre

Terms and Conditions

PAYMENT TERMS - VETERINARY CUSTOMERS:

- 1. All prices are quoted for Shor-Line product ex-works Cowbridge, exclusive of VAT.
- 2. Payment of account is due (14) days from the date of invoice.
- 3. Late payment of account will attract a surcharge, equivalent to 2% per month from the date that the invoice is due, (e.g., 14 days from the date of invoice).
- 4. All products remain the property of Shor-Line Ltd until paid for in full.

PRODUCT WARRANTIES:

All Shor-Line stainless steel products are warranted against manufacturer defects in materials and/or workmanship, whilst they are the property of the original purchaser - assuming proper care and maintenance has been carried out.

All mechanical parts and/or electrical devices carry a one year warranty, unless specifically extended or limited in the product description, product inserts or operation manuals.

Some United States warranties, as stated in the operation manuals do not apply outside the United States. These are superseded by European warranties - please check for details.

GUARANTEE OF SATISFACTION:

If a customer is not fully satisfied with the quality of workmanship of a Shor-Line product, Shor-Line must be notified in writing within (10) days of receipt of goods.

Notification should be mailed to: Custo

Customer Services Department

Shor-Line Limited

Unit 36

Vale Business Park

Llandow Cowbridge

Vale of Glamorgan

CF71 7PF United Kingdom

Telephone: +44 (0) 1446 77 20 41
Facsimile: +44 (0) 1446 77 36 68
Website: www.shor-line.co.uk
E-mail: quality@shor-line.co.uk

Proof and date of purchase will be required for your request to be carried out quickly and efficiently.

CUSTOMERS' RECEIPT OF GOODS

Customers are advised to check that the number of packages corresponds with the quantity stated on the "Carrier's Note". Any discrepancy should be recorded on the note.

Any damages or shortages must be advised to "Shor-Line Limited" within (2) days, and confirmed in writing within (7) days. No other claim will be considered.

Please note that the claim procedures that are stated on the exterior of the packing material only apply to the United States market.

PRODUCT RETURN AUTHORISATION:

Customers who need to return products must first obtain authorisation from "Shor-Line Customer Services" on 0800 61 67 70. Products may be returned for the following reasons:

- 1. The product is received in a damaged or sub-standard condition.
- 2. The product requires "service" or "repair"

To assist in the return authorisation please provide the following information:

- $a. \ The \ name \ of \ the \ product \ to \ be \ returned \ and \ the \ product \ code \ number.$
- b. The product serial number
- c. The reason for return
- d. The date of purchase and the Shor-Line Invoice Number

Shor-Line's Customer Service Department will allocate an Authorisation Number, which will ensure that the repair, replacement and/or credit will be handled quickly and efficiently. Returns will be subject to a 10% re-stock fee.

ndex	Page Numbe

Monitoring	
YesWeCanSee®	
Kennels	
Stainless Steel Kennels	
Kennel Run Gates	
Mobile Free Standing Stainless Steel Double Cat Suites	
Cat Condo	
Plastic Kennels	10
solation Kennels	1
Kennel Accessories	
Kennel Accessories	12-1
Tables	
Continuum Flat Top Surgery Table Hydraulic	
Continuum V-Top Surgery Table Hydraulic	
Classic Flat Top Surgery Table	
Classic V-Top Surgery Table	
Surgery Table Accessories	
Cojack-Plus Multi Purpose Table	
Mobile Animal Lift Table	
Examination Tables	
Instrument Tables	31-3
Elite Grooming Tables	3
Tub Tables	34-3
Tub Table Accessories	35-3
Bathing/Grooming Tub Tables	
Bathing/Grooming Tub Table Accessories	
Surgeons Scrub Sink	3
Scales VO WO Souls	2
K9-W8 ScaleFeline Scale	
reline Scale	3'
Lighting	
Prelude Surgery Lights	4
Disinfectant	
Quinticare Plus Disinfectant Detergent	4
Service	
Terms and conditions	4

















Vale Business Park Cowbridge CF71 7PF UK

Tel: +44 1446 772041
Fax: +44 1446 773668
Email: quality@shor-line.co.uk
Web: www.shor-line.co.uk



https://www.facebook.com/ShorLineLtd



https://twitter.com/ShorlineLtd



https://plus.google.com/101876156152753576643/posts