VARIABLE AREA FLOWMETER





DATA SHEET

The Series 1200 range of Variable Area Flowmeters will provide instantaneous flow rate measurement of virtually any process gas or liquid. They are available in three standard tube length sizes; long 295mm where high resolution scale accuracy is required, standard 138mm, a universal tube length and compact 93mm, where space is at a premium.

To ensure optimum application flexibility they are available as normally front of panel mounted, rear of panel mounted and are supplied complete with bezel and mounting kits. They can be supplied with either nickel plated brass, anodised aluminium alloy, stainless steel connections and as rearfacing connections, with or without integral control valves.

SERIES 1200 FEATURES

- Three standard lengths available
- · Direct reading of instantaneous flow rates
- Valved or non-valved versions
- · Straight through or rear facing connections
- Bezel and mounting kit available for all versions
- · Frictionless, hence low head loss
- Lightweight, yet robust construction
- Tube assembly easily removed / replaced in-situ

- Easy to read scale
- Suitable for front or rear of panel mounting
- Standard or customised flow scales
- Alarm point signals
- Ni plated brass, anodised aluminium and stainless steel connections
- Wide range of accessories
- Minimal maintenance long service life

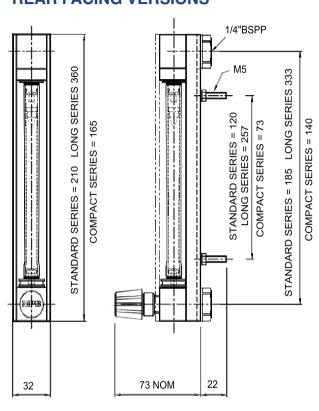
Technical Specification >

Technical Specification

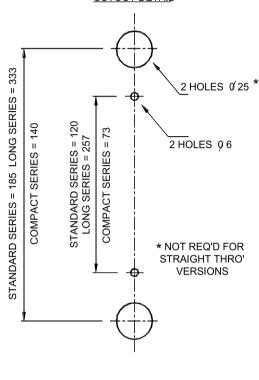
F

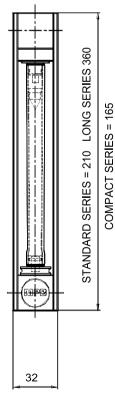
1200 VARIABLE AREA FLOWMETER DIMENSIONS AND INSTALLATION DETAILS

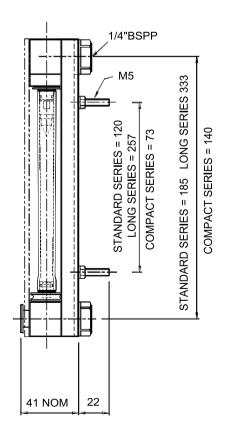
REAR FACING VERSIONS



1200 SERIES-REAR ENTRY CUTOUT DETAIL







Please contact Filton Process Control Engineering for separate sheet detailing panel cut outs for rear of panel mounted flowmeters.

Due to the constant development and improvement of products, information may be altered or withdrawn without notice.

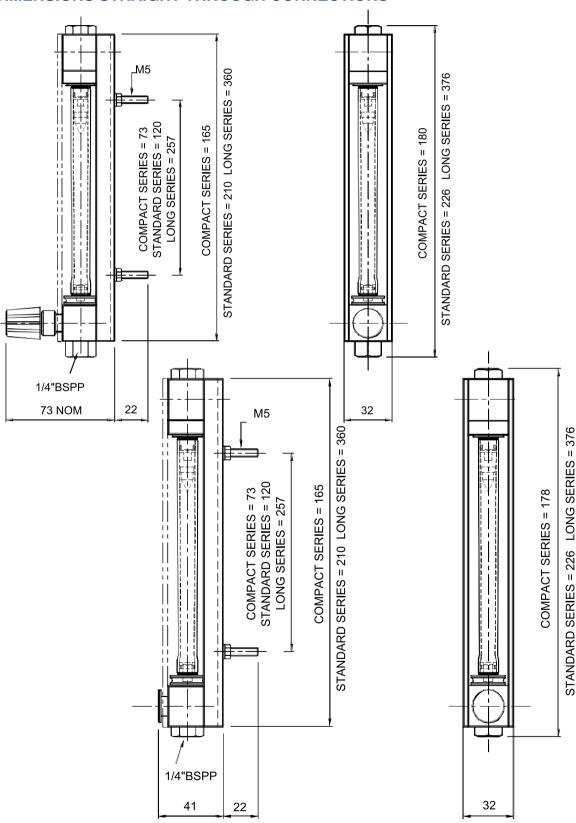
2 of 4

Technical Specification



3 of 4





Please contact Filton Process Control Engineering for separate sheet detailing panel cut outs for rear of panel mounted flowmeters.

Technical Specification



4 of 4

1200 VARIABLE AREA FLOWMETER

Anodised aluminium to

BSEN12373/AA25

End Blocks: Ni plated brass

Stainless steel

Anodised aluminium alloy

Process Connections:

Chassis:

1/4" BSPPF rear facing

1/4" BSPPF straight through

Valve Stem: Stainless steel

Cover: Polycarbonate

Seals: Nitrile or Viton

Metering Tube: Borosilicate glass (93mm,

138mm and 295mm long)

Plumb Bob Floats: Hard anodised aluminium

Stainless steel

Ball Floats: Glass, Stainless steel,

Ceramic, Ruby, Tungsten

Weight: 570/670 grams (standard)

Maximum

Working Pressure:

Gas: up to 20 bar g

(non shock)

Liquid: up to 20 bar g

(non shock)

Maximum

Working Temperature:

60°C Nitrile 100°C Viton

Accuracy: ± 5% FSD predicted

± 2% FSD series calibrated

STANDARD RANGES

1200 COMPACT SERIES		
93mm TUBE LENGTH 20°C/1013 mbar abs		
AIR @ STP	WATER	
5 - 50 cc/min 10 - 100 cc/min 25 - 250 cc/min 50 - 500 cc/min 100 - 1000 cc/min 0.25 - 2.5 L/min 0.5 - 5 L/min 1.0 - 10 L/min 2.5 - 25 L/min 4.0 - 40 L/min 12 - 120 L/min 15 - 150 L/min		

20 C/1013 mbar abs	
AIR @ STP	WATER
5 - 50 cc/min 10 - 100 cc/min 25 - 250 cc/min 50 - 500 cc/min 0.1 - 1.0 L/min 0.25 - 2.5 L/min 0.5 - 5.0 L/min 1.0 - 10 L/min 1.5 - 15 L/min 2.5 - 25 L/min 5.0 - 50 L/min 10 - 100 L/min 15 - 150 L/min	5.0 - 50 cc/min 10 - 100 cc/min 25 - 250 cc/min 50 - 500 cc/min 0.1 - 1.0 L/min 0.2 - 2.0 L/min 0.3 - 3.0 L/min 0.5 - 5.0 L/min 0.75 - 7.5 L/min 1.0 - 10 L/min

1200 STANDARD SERIES

138mm TUBE LENGTH

1200 LONG SERES		
295mm TUBE LENGTH 20°C/1013 mbar abs		
AIR @ STP	WATER	
5 - 50 cc/min 10 - 100 cc/min 25 - 250 cc/min 100 - 1000cc/min 0.25 - 2.5 L/min 0.5 - 5.0 L/min 1.0 - 10 L/min 1.5 - 15 L/min 2.5 - 25 L/min 3.0 - 30 L/min 5.0 - 50 L/min 10 - 100 L/min 15 - 150 L/min	5 – 50 cc/min 10 – 100 cc/min 25 – 250 cc/min 50 – 500 cc/min 0.1 – 1.0 L/min 0.2 – 2.0 L/min 0.3 – 3.0 L/min 0.5 – 5.0 L/min 1.0 – 10 L/min	

Customised flow ranges are available.

Please consult Filton Process Control to select the required flow range for the process fluid.

Due to the constant development and improvement of products, information may be altered or withdrawn without notice.

FILTON PROCESS CONTROL ENGINEERING